

First Floor



WIDTH DEPTH 29'-1"

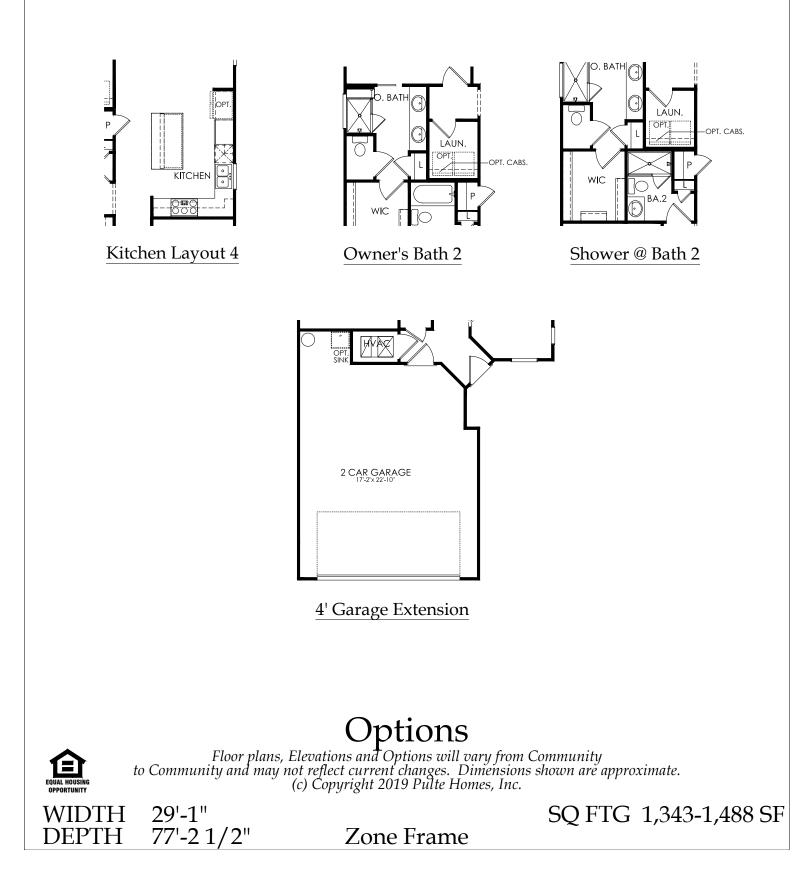
77'-21/2"

Floor plans, Elevations and Options will vary from Community to Community and may not reflect current changes. Dimensions shown are approximate. (c) Copyright 2019 Pulte Homes, Inc.

Zone Frame

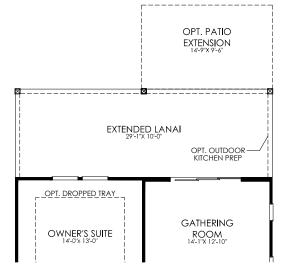
SQ FTG 1,343-1,488 SF

Contour

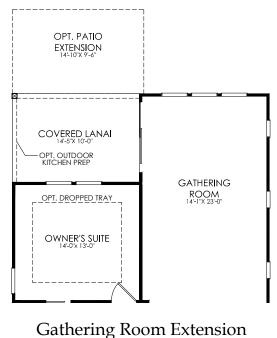


PulteGroup^{**}

Contour



Covered Lanai Extension



Adds 147 SF

Options

Zone Frame



WIDTH

DEPTH

29'-1"

77'-21/2"

PulteGroup^{*}

Floor plans, Elevations and Options will vary from Community to Community and may not reflect current changes. Dimensions shown are approximate. (c) Copyright 2019 Pulte Homes, Inc.

